

# Patrick Angle portfolio of work

### CONTENTS



Alice in Wonderland Fall 2008 - Lighting Designer

**Once Upon a Mattress** Spring 2009 - Lighting Designer





The Winter's Tale Fall 2009 - Spotlight Operator

This is a Test

Fall 2009 - Lighting Designer, Sound Designer





**Guys and Dolls** Spring 2009 - Lighting Designer, Sound Designer

Into the Woods

Spring 2010 - Master Electrician





Project S\*H\*K\*S\*P\*R **Summer 2010 - Properties Designer** 







Rumors: A Farce
Fall 2010 - Technical Director

(Marching Band Show) **Liquid Sky**Fall 2010 - Lead Sound Engineer





White Christmas
Winter 2010 - Lighting Designer







The Crucible
Spring 2011 - Lighting Designer

School House Rock, jr.
Spring 2011 - Lighting Designer, Sound Designer





Merry Wives of Windsor Summer 2011 - Running Crew, Set Construction

(Marching Band Show) **TOXIC!** Fall 2011 - Lead Sound Engineer





Rough Magic

Fall 2011 - Lighting Designer, Projections Designer

The Wizard of Oz Spring 2012 - Stage Manager





Willy Wonka, jr.

Summer 2012 - Set Designer, Master Carpenter



11



**Metroscapes** (Marching Band Show) Fall 2012 - Lead Sound Engineer, Sound Designer

The Woman in Black

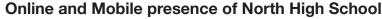
Fall 2012 - Technical Director





Macbeth
Fall 2012 - Lighting Designer

### **CNHSMedia**







Stagehand
Mobile swatch book of lighting gel

OnStage
Live SFX Playback for Theatrical Settings



### Colophon

This portfolio was originally produced in the Summer of 2012, and covers shows, projects, and awards from Fall 2008 to the date of print.

Photos in the portfolio are courtesy of John Bagan (CMS Theatre Director), John Johnson (CNHS Theatre Director), Chelsea Mathis (North Publications Department Photographer), Rick Booth, Hannah Booth and Keith Burton (North Band Director). Some photos are original.

All paperwork included is the original work of Patrick Angle, and may not be reproduced or executed without prior consent of the author. This portfolio was produced on a Mid 2010 Mac mini computer with Adobe Creative Suite 6.

Printed by Jeff Metz of the Bartholomew Consolidated School Corporation Print Shop.

### ONCE LIPON A MATTRESS SPRING 2009 - LIGHTING DESIGN



The King's Chamber



The Princess's Bed and Chambers

### Preshow Stage



		Fade	Timings	Subma	aster L	evels		Other L	ight G	roups	Color	Light	t Levels	
Cue	Туре	Up						House		Isle			Yellow	Green
	Allfade	0	5											
1.0	Allfade	7	3	@70										
1.5	Allfade	2	N/A		@70									
2.0	Allfade	3	1		@70		@70							
2.5	Allfade	1	N/A	BLAC	KOUT	BLAC	KOUT							
3.0	Allfade	5	N/A	@70	@70	@70	@70							
4.0	Allfade	1	1	@70	@70	@70	@70	@70						
5.0	Allfade	1	1	@70	@70	@70	@70							
5.5	Allfade	1	N/A	BLAC	KOUT	BLAC	KOUT							
6.0	Allfade	3	N/A		@70									
7.0	Allfade	3	3	@70	@70									
7.5	Allfade	2	2	@70										
	Effect	N/A	N/A	Pre-re	corded	storm e	effects				@70			
9.0	Allfade	0	2	@70										
10.0	Allfade	2	2	@70	@70	@70	@70			@70				
	Allfade	3	3	@70	@70	@70	@70							
11.5	Allfade	1	2	@70	@70	@70	@70			@70				
	Allfade	2		BLAC	KOUT	BLAC	KOUT							
12.0	Allfade	3	3		@70									
13.0	Allfade	3	3			@70								
	Allfade	3	N/A	BLAC	KOUT	BLAC	KOUT							
14.0	Allfade	3		@70			@70							
	Allfade	1	1	@70										FULL
	Allfade	1	1	@70									@60	FULL
17.0	Allfade	1	1	@70										FULL
	Allfade	3	5	@70										
19.0	Allfade	3	2				@70							
19.5	Allfade	2	N/A	BLAC	KOUT	BLAC	KOUT							
20.0	Allfade	2	2		@70									
21.0	Allfade	4	4	@70										
21.5	Allfade	4	N/A	BLAC	KOUT	BLAC	KOUT							
22.0	Allfade	4	4				@70							
23.0	Allfade	3	3	@70	@70	@70	@70				@70	@70		
24.0	Allfade	0	0	BLAC	KOUT	BLAC	KOUT							
25.0	Allfade	2	2		@70									
26.0	Allfade	5	3	@70										
26.5	Allfade	3	N/A	BLAC	KOUT	BLAC	KOUT							
	Allfade	2		@70			@70							
27.5	Allfade	2	2	@70	@70	@70	@70							
28.0	Allfade	1	1	FULL	FULL	FULL	FULL							
29.0	Allfade	1	1	BLAC	KOUT	BLAC	KOUT							
30.0	Allfade	3	3	@70							@60			
	Allfade	2			ue is Fr	ed's be	d spotli	ight	@80					
	Allfade	5		BLAC		BLAC								
	Allfade	2		@70	@70	@70	@70							
34.0	Allfade	1		@70	@70	@70	@70		@80		This c	ue als	so includ	es Fred'
	Allfade	1	1	-	@70	@70	@70				@40			
	Allfade	5	5	BLAC	KOUT	BLAC	KOUT							
37.0	Allfade	3	3	FULL	FULL	FULL	FULL	@20						

### WHITE CHRISTMAS WINTER 2010 - LIGHTING DESIGN



The Ed Sullivan Show Opening Act







"Love, you didn't do right by me." - A single special in a pool of darkness.



### Lighting Plot

Designer Patrick Angle

'White Christmas' - Winter 2010 Prepared on Wednesday, December 1, 2010

DS Far Left Pool 1 DS Left Pool 1 DS Center Pool 1 DS Right Pool 1 DS Far Right Pool 1 US Far Right Pool 1 US Left Pool 1 US Center Pool 1 US Center Pool 1 US Right Pool 1 US Far Right Pool 1 US Far Right Pool 1 E1 Back 1 E2 Back 1 E3 Back 2 E4 Back 2 E4 Back 3 E2 Back 3	Fixtures  1 S4 26  1 S4 50  1 S4 50  1 S4 50  1 S4 50  4 Parnels  4 Parnels	02 02 02 02 02 02 02 02 02 02 02
DS Left Pool 1 DS Center Pool 1 DS Right Pool 1 DS Far Right Pool 1 US Far Left Pool 1 US Left Pool 1 US Center Pool 1 US Right Pool 1 US Right Pool 1 US Far Right Pool 1 E1 Back 1 E2 Back 1 E3 Back 1 E1 Back 2 E2 Back 2 E3 Back 2 E4 Back 2 E1 Back 3	1 S4 26 1 S4 26 1 S4 26 1 S4 26 1 S4 50 4 Parnels	02 02 02 02 02 02 02 02 02
DS Center Pool 1 DS Right Pool 1 DS Far Right Pool 1 US Far Left Pool 1 US Left Pool 1 US Center Pool 1 US Right Pool 1 US Far Right Pool 1 E1 Back 1 E2 Back 1 E3 Back 1 E1 Back 2 E2 Back 2 E3 Back 2 E4 Back 2 E1 Back 3	1 S4 26 1 S4 26 1 S4 26 1 S4 50 4 Parnels	02 02 02 02 02 02 02 02
DS Right Pool 1 DS Far Right Pool 1 US Far Left Pool 1 US Left Pool 1 US Center Pool 1 US Right Pool 1 US Far Right Pool 1 E1 Back 1 E2 Back 1 E3 Back 1 E1 Back 2 E2 Back 2 E3 Back 2 E4 Back 2 E1 Back 3	1 S4 26 1 S4 26 1 S4 50 4 Parnels	02 02 02 02 02 02 02  66 66 66
DS Far Right Pool 1 US Far Left Pool 1 US Left Pool 1 US Center Pool 1 US Right Pool 1 US Far Right Pool 1 E1 Back 1 E2 Back 1 E3 Back 1 E1 Back 2 E2 Back 2 E3 Back 2 E4 Back 2 E1 Back 3	1 S4 26 1 S4 50 4 Parnels	02 02 02 02 02 02
US Far Left Pool 1 US Left Pool 1 US Center Pool 1 US Right Pool 1 US Far Right Pool 1 E1 Back 1 E2 Back 1 E3 Back 1 E1 Back 2 E2 Back 2 E3 Back 2 E4 Back 2 E1 Back 3	1 S4 50 4 Parnels	02 02 02 02 02  66 66 66
US Left Pool 1 US Center Pool 1 US Right Pool 1 US Far Right Pool 1 E1 Back 1 E2 Back 1 E3 Back 1 E1 Back 2 E2 Back 2 E3 Back 2 E4 Back 2 E1 Back 3	1 S4 50 1 S4 50 1 S4 50 1 S4 50 4 Parnels	02 02 02 02  66 66 66
US Center Pool 1 US Right Pool 1 US Far Right Pool 1 E1 Back 1 E2 Back 1 E3 Back 1 E1 Back 2 E2 Back 2 E3 Back 2 E4 Back 2 E1 Back 3	1 S4 50 1 S4 50 1 S4 50 4 Parnels	02 02 02  66 66 66
US Right Pool 1 US Far Right Pool 1 E1 Back 1 E2 Back 1 E3 Back 1 E1 Back 2 E2 Back 2 E3 Back 2 E4 Back 2 E1 Back 3	1 S4 50 1 S4 50 4 Parnels	02 02  66 66 66
US Far Right Pool 1 E1 Back 1 E2 Back 1 E3 Back 1 E1 Back 2 E2 Back 2 E3 Back 2 E4 Back 2 E1 Back 3	1 S4 50 4 Parnels	 66 66 66
E1 Back 1 E2 Back 1 E3 Back 1 E1 Back 2 E2 Back 2 E3 Back 2 E4 Back 2 E1 Back 3	4 Parnels	 66 66 66
E2 Back 1 E3 Back 1 E1 Back 2 E2 Back 2 E3 Back 2 E4 Back 2 E1 Back 3	4 Parnels	66 66
E3 Back 1 E1 Back 2 E2 Back 2 E3 Back 2 E4 Back 2 E1 Back 3	4 Parnels 4 Parnels 4 Parnels 4 Parnels 4 Parnels	66 66
E1 Back 2 E2 Back 2 E3 Back 2 E4 Back 2 E1 Back 3	4 Parnels 4 Parnels 4 Parnels 4 Parnels	66 66
E1 Back 2 E2 Back 2 E3 Back 2 E4 Back 2 E1 Back 3	4 Parnels 4 Parnels 4 Parnels 4 Parnels	66 66
E2 Back 2 E3 Back 2 E4 Back 2 E1 Back 3	4 Parnels 4 Parnels 4 Parnels	66 66
E3 Back 2 E4 Back 2 E1 Back 3	4 Parnels 4 Parnels	66
E4 Back 2 E1 Back 3	4 Parnels	
E1 Back 3		66
	4 Fresnels	
F2 Rack 3	5511515	04
LZ Dack 3	4 Fresnels	04
E3 Back 3	4 Fresnels	04
E4 Back 3	4 Fresnels	04
House Right Spot	Followspot	
House Left Spot	Followspot	
DS Far Left Pool 2	1 S4 26	65
DS Left Pool 2	1 S4 26	65
DS Center Pool 2	1 S4 26	65
DS Right Pool 2	1 S4 26	65
DS Far Right Pool 2	1 S4 26	65
US Far Left Pool 2	1 S4 36	65
US Left Pool 2	1 S4 36	65
US Center Pool 2	1 S4 36	65
US Right Pool 2	1 S4 36	65
US Far Right Pool 2	1 S4 36	65
Tower Position 1	2 S4 50	33
E2 Position 1	2 S4 36	33
	2 S4 36	33
Tower Position 2	2 S4 50	60
	2 S4 36	60
	2 S4 36	60
Tower Position 3	2 S4 50	83
	2 S4 36	83
	2 S4 36	83
		27
		27
		27
		04
	•	
	E3 Back 3 E4 Back 3 House Right Spot House Left Spot DS Far Left Pool 2 DS Center Pool 2 DS Right Pool 2 DS Far Right Pool 2 US Far Right Pool 2 US Center Pool 2 US Center Pool 2 US Center Pool 2 US Center Pool 2 US Right Pool 2 US Right Pool 2 US Far Right Pool 2 E3 Position 1 E4 Position 1 E5 Position 1 E6 Position 2 E7 Position 2 E8 Position 3 E8 Position 3	E3 Back 3 4 Fresnels E4 Back 3 4 Fresnels House Right Spot Followspot DS Far Left Pool 2 1 S4 26 DS Left Pool 2 1 S4 26 DS Center Pool 2 1 S4 26 DS Far Right Pool 2 1 S4 26 DS Far Right Pool 2 1 S4 26 US Far Right Pool 2 1 S4 36 US Left Pool 2 1 S4 36 US Left Pool 2 1 S4 36 US Center Pool 2 1 S4 36 US Far Right Pool 2 2 S4 36 E2 Position 1 2 S4 36 E3 Position 2 2 S4 36 E3 Position 2 2 S4 36 E3 Position 3 2 S4 36 E3 Position 3 2 S4 36 E3 Position 4 2 Shkspr 40 E2 Position 4 2 S4 36 Tower Position 4 2 Shkspr 40 E3 Position 4 2 Shkspr 40 E3 Position 5 2 Shkspr 40

Dimmers	Chn	Name	Fixtures	Col
85	49	E3 Cycs 1	Cyc Light	74
89	50	E3 Cycs 2	Cyc Light	26
110	51	E3 Cycs 3	Cyc Light	21
148	52	Aux. SL Bridge	1 S4 26	
7	53	Aux. SL Bridge Aux. SL	1 S4 26	
	54	Aux. SL Center		
8			1 S4 36	
11	55	Aux. SR Center	1 S4 36	
12	56	Aux. SR	1 S4 26	
147	57	Aux. SR Bridge	1 S4 26	
EG	72	E1 Ed Cullivan Chaoial	1 04 50	E2
56	73	E1 Ed Sullivan Special	1 S4 50	53
146	74	Fire Announcement	1 S4 26	
142	75	Snow Machine	2 Machines	
22 26	76	'Purple Footlight'	2 S4 jr.	336
20 25	77	Aux. Stage Cool Sides	2 S4 jr.	66
99	78	SL Dressing Back	1 S4 50	68
103	79	SR Dressing Back	1 S4 50	68
	80			
	100	House	Houselights	
	101	Lecture Halls	Houselights	


peed B	3/O	Cue	Description	Page
		1	Preshow	1
	Χ	2	B/O	1
		3	Front of Pit	1
		4	Front of Pit Cool Sides, Fade down Front of Pit wings	3
		5	RESTORE 3	3
	Χ	6	B/O	4
		7	Ed Sullivan Show	4
		8	Add Bob and Phil Spots	5
		8.1	Spots out	6
		8.2	Spots in	6
		8.3	Spots out	7
		9	Spots in	7
		10	Stage Left Dressing Room, E4 Special Back SL	7
		11	Add Bob Spot	10
		11.5	Warm up scene	11
		12	Stage Right Dressing Room, E4 Special Back on both, Spot out	11
		13	Add Betty Spot	12
		14	Both Dressing Rooms, E4 Special Back on both, Spot out	13
		15	Add Bob and Betty Spots	13
	Х	16	B/O	14
	^	17	Jimmy's Club	14
		18	Add Jimmy Spot, Brighten 'Stage', Dim 'House'	14
		19	Add Betty and Judy Spots	15
		20	Dim 'Stage', Brighten Down Far Right area	16
		21	Brighten Downstage	17
		22	RESTORE 20	17
		23	Brighten 'House'	18
		24	Add Judy and Phil Spots, 'Best Things Dancing' light	20
		25	Dream lights for 'Best Things Dancing'	20
		26	Mood change for dance break	21
		26.5	Mood change for intense dance break	21
^	V	27	RESTORE 22	21
Q	Х	28	B/O - Fast	22
		29	Downstage train lighting	22
		30	'Snow' accompaniment begins	25
		31	'Snow' singing begins	25
	.,	32	'Snow' ensemble begins	27
l	X	33	B/O - INSTANT	30
		34	Inn Front Desk	30
S		35	'When War Was Over' slow fade in	36
S		36	RESTORE 34	37
		37	Infront of show curtain	38
	X	38	B/O	39
		39	Infront of show curtain	39
		40	The Barn Theatre	40
		41	Add Martha Spot, 'Let Me Sing' light	46
		42	Add 'Purple Footlights'	47
		43	Infront of show curtain	47

Speed	B/O	Cue	Description	Page
S	Χ	44	B/O - Slow	48
		45	Outside night light, back only	48
		46	Outside night light, Down left area light	49
		47	Add Bob Spot, 'Count Sheep' light	50
		48	Fade out Spot	50
		49	Add Betty Spot	51
		50	Add Bob and Betty Spots	52
S		51	Fade out Spots	52
S	Χ	52	B/O - Slow	52
		53	Front of Pit	52
	Χ	54	B/O	54
		55	The Barn Theatre	54
		56	Add Bob Spot, No Front or Back light	60
		56.3	Add Back light upstage	60
		56.6	Front light on ensemble	61
		56.9	RESTORE 56.3	62
		57.3	RESTORE 56.6	62
		57.6	Push stage levels up 10%	63
I	Х	60	B/O - INSTANT	63
		60.5	Intermission	63
		61	Infront of show curtain, Add Phil and Judy Spots, Backlight behind curtain, 'Piano'	64
		62	Full stage light for 'I Love a Piano'	64
		63	Fade out Spots, Mood change	65
		64	The Barn Theatre	66
	Х	65	B/O	69
		66	Downstage Right Area Light (Bedroom)	69
S		67	'Falling out of Love' Slow Fade	70
		68	RESTORE 66	73
		69	RESTORE 67	73
	Χ	70	B/O	74
		71	The Barn Theatre	74
		72	Add 'Surprise Pink'	75
		73	RESTORE 71	76
	Χ	74	B/O	78
		75	Front of Pit with faded sides	78
		76	Infront of show curtain, No Front of Pit	79
		77	RESTORE 75	79
		78		80
	Х	79	Downstage Left Area Light B/O	82
	^	80		82
	Χ	81	Ed Sullivan Show (Front of Pit) B/O	82
	^			
		82	Inn Front Desk	82
		83	Add Susan Spot, 'Let Me Sing' Reprise, Reminds of C41	84
		83.3	Add 'Purple Footlights'	84
		83.6	Fade out Spot, Fade out 'Purple Footlights	85
		84	RESTORE 82	85
	.,	85	Letter Underscore mood change	87
	Χ	86	B/O	87
		87	The Barn Theatre	87
		88	Add Bob Spot, 'How Deep' mood change	89
		89	Add Bob and Betty Spots	89

Speed	B/O	Cue	Description	Page
Q		90	RESTORE 87	90
		91	More frontlight for start of show (Infront of show curtain)	90
		92	Add Waverly Spot, Erne House at Full (Infront of show curtain)	90
		93	Erne House at 0, 'White Christmas' begins (Infront of show curtain)	92
S		94	Full stage light for 'White Christmas, Show curtain rises	92
		95	Barn doors open to reveal paper snowfall	92
	Χ	96	B/O	93
		97	Bow Light (Infront of show curtain	93
		98	'I've Got My Love' begins, Show curtain rises	93
		99	Push stage levels up 10%, Add Snow Machines	94
	Χ	100	B/O (Maintain Snowfall)	94
		101	Postshow (Maintain Snowfall)	94
S	Χ	102	B/O	94







# SPRING 2011 - LIGHTING DESIGN









### Designer Patrick Angle

Prepared on Sunday, March 27, 2011

Cue	Time	Description	Page
1	4	Preshow Cool light on Areas 3 and 4	5
2	30	Prologue 30 second fade to dusk	5
3	180	Prologue 240 second fade to black	5
3.5	7	Prologue Force B/O	5
4	5	Parris House Warm light on Areas 3 and 4	6
5	180	Parris House Build to next cue	6
6	8	Parris House Restore C4	12
7	6	Parris House Add warmth to scene	12
8	8	Parris House Restore C5	14
9	360	Parris House Build to next cue	14
10	12	Parris House Slow fade to B/O	26
11	6	Parris House to Proctor House Transition C12 Base	26
12	6	Proctor House Warm light on Areas 3 and 4, Window from Stage Left	27
13	6	Proctor House Intensify Window from Stage Left	35
14	6	Proctor House Restore C12	36
15	300	Proctor House Build to next cue	39
16	8	Proctor House Restore C14	46
17	8	Proctor House Slow fade to B/O	47
18	4	Intermission	47
19	6	Intermission Cool light on Areas 3 and 4	47

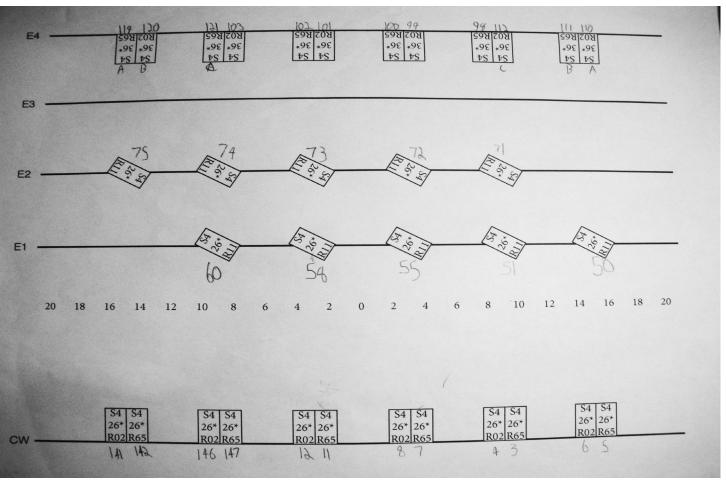
Cue	Time	Description	Page
20	6	The Woods Intensify cool light on Areas 3 and 4	47
21	3	The Woods Slow fade to B/O	51
22	3	"Music Video" Cool light on ALL Areas	51
23	6	Meeting House Warm light on Area 2	51
24	4	Meeting House Add warm light on Area 5	52
25	3	Meeting House Fade out Area 2	52
26	6	Meeting House Warm light on ALL Areas	52
27	8	Meeting House Intensify warm light on ALL Areas	52
28	720	Meeting House Build to next cue	54
29	16	Meeting House Fade out All Areas, Tight focus on Center Stage	73
30	8	Meeting House Slow fade to B/O	75
31	12	Jailhouse Cool light on Areas 3 and 4, Nighttime jail bars Stage Left	75
32	8	Jailhouse Intensify warm light on Areas 3 and 4	84
33	8	Jailhouse Restore C31	87
34	120	Jailhouse Build sunlight to next cue	87
35	6	Jailhouse Sun breaks horizon	88
36	16	Jailhouse Slow fade to almost black	91
37	0	Jailhouse Quick fade to B/O	91
38	6	Curtain Call	91
39	6	Curtain Call Quick fade to B/O	91
40	4	Postshow Cool light on Areas 3 and 4	91

### **Lighting Plot**

Designer Patrick Angle

**The Crucible** Prepared on Sunday, March 27, 2011

Dimmers	Chn	Name	Fixtures	Col	<b>Dimmers</b>	Chn	Name	Fixtures	Col
120 141	1	Far Right Warm	2 S4 36/26	02					
103 146	2	Right Warm	2 S4 36/26	02					
101 12	3	Center Right Warm	2 S4 36/26	02					
99 8	4	Center Left Warm	2 S4 36/26	02					
112 4	5	Left Warm	2 S4 36/26	02					
110 6	6	Far Left Warm	2 S4 36/26	02					
	7								
60	8	Far Right E1 Top	1 S4 50	02					
58	9	Right E1 Top	1 S4 50	02					
55	10	Center E1 Top	1 S4 50	02					
51	11	Left E1 Top	1 S4 50	02					
50	12	Far Left E1 Top	1 S4 50	02					
0.5	13	Mayor Fastaya Cida	1 Chlore 40	0.4					
35	14	Warm Eastern Side Cool Eastern Side	1 Shkspr 40	04					
34	15	Window	1 Shkspr 40 1 S4 36 Pattern	69					
31	16 17								
30	18	Jailbars /w Moonlight Jailbars /w Sunlight	1 S4 36 Pattern						
- 30	19	Janbars / W Jurnight	1 34 30 1 attern	99					
	20								
	21								
	22								
	23								
	24								
119 142	25	Far Right Cool	2 S4 36/26	65					
121 147	26	Right Cool	2 S4 36/26	65					
116 11	27	Center Right Cool	2 S4 36/26	65					
100 7	28	Center Left Cool	2 S4 36/26	65					
98 3	29	Left Cool	2 S4 36/26	65					
111 5	30	Far Left Cool	2 S4 36/26	65					
	31								
75	32	Far Right E2 Top	1 S4 50	02					
74	33	Right E2 Top	1 S4 50	02					
73	34	Center E2 Top	1 S4 50	02					
72	35	Left E2 Top	1 S4 50	02					
71	36	Far Left E2 Top	1 S4 50	02					
	37								
40	38	Warm Western Side	1 S4 36	04					
39	39	Cool Western Side	1 S4 36	69					
	40								
	41								
	42								
	43								
	44								
	45 46								
	47					100	House	Houselights	
5 69 79 8		White Borderlights	Borders			101	Lecture Halls	Houselights	
J 09 19 C	70	write bolderlights	Doideis			101	Lecture Fiding	i iouseligi its	





# ROUGHING & VIDEO DESIGN



"I'm 18... in two weeks." - A date turned sour.

The Raven Haired Maiden's house begins to burn.







The Island at the opening of the show.

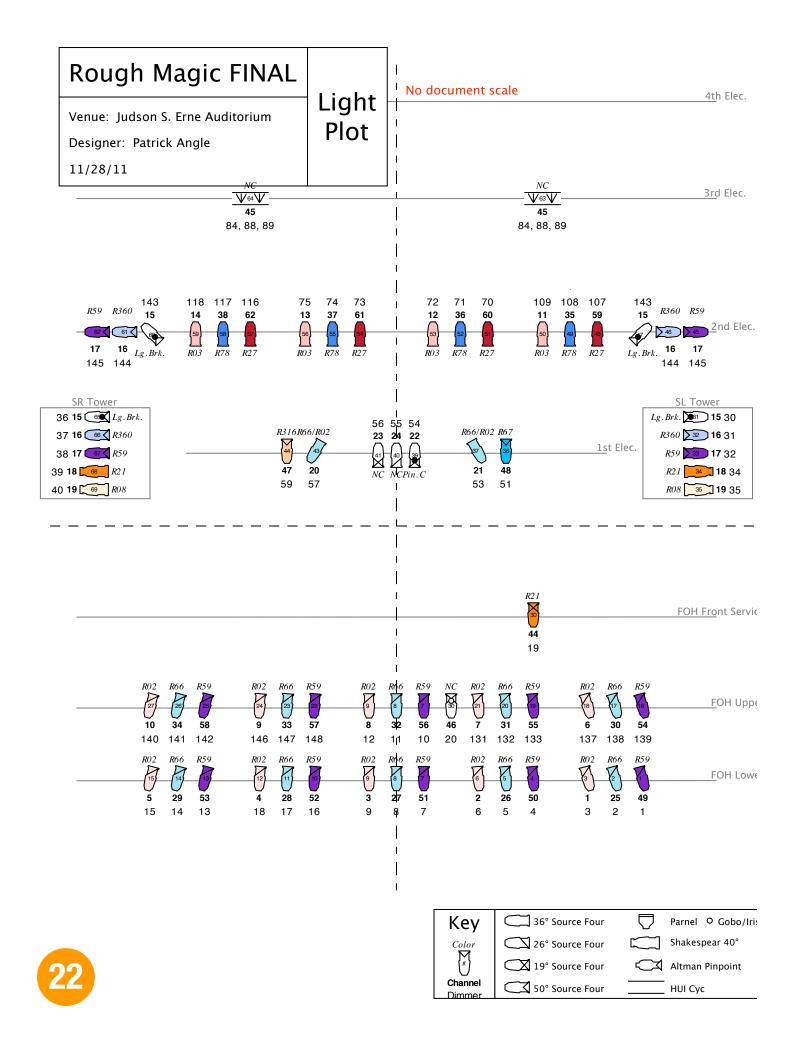




**Dinner on Amsterdam** 









The Bookshop





Rough Magic Program Scene		Time	Wash	Back	Side	Special
Preshow				Dack	Side	Special
	1		DSCL Cool	I C Warran		Haves B/O
I.1 - Linda's Class	Z V1	8		LC Warm		House B/O
I.2 - The Island			Stormy Island	LC/RC Red	Disserte	
I.3 - The Date	3 V2		DSC Purple	LC/RC Red	Purple	
i.3 - The Date			A city street at sunset USC Warm	LC/DC Cool	D/O	
	4			LC/RC Cool	В/О	
	5		+USCL Warm -USCL Warm			
	6 7		+USCL Warm			
			-USC Warm			
	8					
			+USC Warm			
	10		-USCL Warm	D/O	D/O	D/O
	11/ <b>V</b> 3	5	В/О	B/O	B/O	В/О
I.4 - The Island	<b>V</b> 4		Island after the storm			
	12	4	DSC Cool/Purple	ALL Red	Breakup	
	13	3	+USR/USCR Cool			
	14	4	-USR/USCR Cool			
	15/ <b>V</b> 5	0				Blinders
	15.5	3	B/O	B/O	B/O	B/O
I.5 - Mel's Apartment	V6		Melanie's apartment	В	D/ O	Б/О
no - Mei 3 Apartment	16		C/RC/USL Warm	LC/RC Warm	Warm	
	17		-USCL Warm	LO/110 Waiiii	vvaiiii	
	18		+USCL Warm			
	19		-USCL Warm			
	20		+USCL Warm			
	21		-USCL Warm			
	22		Dim all active stage			Pinspot 1/3
	22.2	2	Dim an active stage			Pinspot 2/3
	22.4	2				Pinspot 3/3
	22.6	0				Blinders
	22.8	0				B/O with Blinder
	/V7					
	22.9	2				B/O
	<b>V</b> 8		Fireball			
I.6 - Shylock's Store	V9		Shylock's Book Store			
	23		USCR/USC/USCL Warm/Cool	LC/RC Cool	Cool	
	24		USC Increase			
	25	4	Restore			
	26		Mood lighting	LC/RC Warm	Purple	
	27/ V10	4	B/O	В/О	В/О	B/O
I.7 - The Island	V11	4	Island after the storm			
	28		DSR Cool/Purple	ALL Red	Breakup	
	29/		B/O	B/O	В/О	В/О
I.8 - The Club	V12 V13	3	Raining men background			
	30		Frontlight cycle	Ripple across stage	Disco	Blink Twin Traps
	V14		Backstage at the club	pp.o across stage	2.000	
	31		DSCR Cool	RC Cool	Cool	
	٠.	-т	200110001		5551	

Scene	Cue	Time	Wash	Back	Side	Special
	32	4	+CR/C/CL Cool	LC/RC Cool		-
	33	4	-US Cool			
	34	3	+USCR Cool			
	35	4	-USCR Cool			
	36	128				Melanie Heat
	37	2				Remove heat
	38	4	+USCL/USC Cool			
	39	4	-All, ex. DSCL			
	40		+USCL/USC Cool			
	41		+USCR Cool			
	42/		B/O	B/O	B/O	B/O
	V15	_	_, _	_, 0		_, _
II.1 - The Club	50	5				Spear of Destiny
	V16	4	Backstage at the club			
	51	4	CR/C Cool	LC/RC Cool	Cool	
II.2 - The Island	V17	4	The island			
	52	4	DSC Cool/Purple	ALL Red	Breakup	
	53/	0	B/O	B/O	B/O	B/O
	V18					
II.3 - Linda's Office	V19	4	Teacher Ladie's Office			
	54	4	DSCR Cool	RC Cool	Warm	
II.4 - Graves End	<b>V20</b>	4	Graves end			
	55	4	DSL Cool	L Cool	Cool	Farris wheel floor
II.5 - Central Park	V21	4	Central park			
	56	4	DSR/DSCR Cool	R/RC Cool	Warm	
II.6 - Statue of Liberty	<b>V22</b>	4	Statue of liberty			
	57	4	Statue of Liberty Lighting	Cool	Cool	
II.7 - Graves End	V23	4	Graves end			
	58	4	DS Cool	Cool	Cool	Farris wheel floor
	59	5				Add Amber Trap
	60	5				Add Ice Trap
	61	60	Fade to focus on DSC	Out	Out	Slow down
	62	12	B/O	B/O	B/O	B/O
II.8 - Hospital	V24	4	Hospital?			
-	63	4	DSCL Warm	LC Warm	Warm	
II.9 - The Island	V25	4	The island			
	64		DSC/DSCR/DSR Cool	Warm	Warm	
	65	16	B/O	B/O	В/О	B/O
	V26		B/O	B/O	B/O	B/O

### THE WIZARD OF 07 SPRING 2012 - STAGE MANAGEMENT



Dorothy is greeted by 20+ munchkins in a strange new world.

A black and white Kansas require coordination among all the aspects of the show.



REHEARSAL DATE: MONDAY JAN. 23 REHEARSAL TIME: 3:30 PM

TEMERICANE DATE: WONDAT JAIN. 2	25 REFIERRESTAL TIME: 5.50 TIM
Acting	Scenery
(1-1-1) Off SL is barn (1-1-1) Off SR is school (1-1-1) Dorothy loops around the stage (1-1-2) DSR chick incubator (1-1-3) Dorothy plays with pump in interim (1-1-3) Enter from SL with wagon (1-1-5) At uncle Henry entry, the wheel becomes affixed (1-1-5) Zeke inspiration speech is dsc (1-1-5) Other sneak up on speech to scare him with the	
funnel and scarecrow	LIGHTING
<ul> <li>(1-1-6) Aunt Em crosses to center to offer cookies</li> <li>(1-1-6) All except Dorothy run over for a cookie</li> <li>(1-1-6) Dorthy inches away</li> <li>(1-1-7) Wagon leaves from stage pulled by Hickory and Hunk</li> <li>(1-2-8) Dsc solo somewhere over the rainbow</li> <li>(1-2-8) Dorothy enter house after song</li> <li>(1-3-10) Gultch Rides in usr to usl to dsc</li> <li>(1-3-12) Aunt Em in the face of Glutch for the snide</li> </ul>	(1-1-1) Cues at Dorothy enters and dorothy loops (1-3-17) blackout at the end of the scene
comment (1-3-13) The H's enter sl	Sound
(1-3-13) Zeke enters Sr (1-3-15) Guys exit to the barn (1-3-15) Everyone runs into the tinman as they exit (1-3-16) Dsc anger scene in same place as rainbow song (1-3-16) Dorothy exits sr (1-3-16) Glutch picks up bike to reverse direction as she remains us behind fence (1-3-17) Dorthy exits USL crossing to SR (1-4-18) Marvel is DSFL, dorothy enters and leaves from SR	
Costumes	FLYS
Uncle Henry and Aunt Em are taken from American Gothic Glutch is ugly, no other word for it	
SPECIAL EFFECTS	Props
(1-4-18) Black and white fire	Rehearsal props by January 31st (1-1-3) Wagon has scarecrow, funnel, and saddle (1-1-6) Real cookies (1-3-10) Glutch bike riding goggles? (1-4-18) Suitcase with marvel sticker (1-4-18) Crate to sit on

REHEARSAL DATE: MONDAY JAN. 25 REHEARSAL TIME: 3:30 PM

ACTING	Scenery
<ul> <li>(1-6-27) Good witch, bad witch happens dsc</li> <li>(1-6-29) Role-casted munchkins entered for the all munchkins line</li> <li>(1-6-29) Dallin climbs out of Pit?</li> <li>(1-6-32) Lollipop Guild will rap on stage dsc, orchestra will become silent for the excerpt</li> <li>(2-2-6) Dorothy and friends enter from house back</li> </ul>	
	Lighting
	Sound
REHEARSAL TRACK NOTE: Merry Land of Oz jumps to 3:30 at the dance break	
Costumes	FLYS
	(2-2-6) Ec doors on ds flyrail - currently rain curtain
SPECIAL EFFECTS	Props
	(1-6-30) Teachers have bouquets of lid flowers (1-6-32) Lullaby League "Momento", actors will envision (1-6-32) Lollipop guild needs lollipop for Dorothy (2-2-7) Oil for massage person for tinman (2-2-7) Various implements appropriate for the beauty staffs (2-2-7) Green lunch boxes with green eggs and Canadian bacon x4 (2-2-8) Lion treat to lure the lion

REHEARSAL DATE: MONDAY JAN. 26

REHEARSAL TIME: 3:30 PM

ACTING	COENTRAL
ACTING	SCENERY
<ul> <li>(*) Scarecrow area is sc, has trees on it at the start of munchkin land</li> <li>(*) Tinman area is sl</li> <li>(*) Lion area is sr</li> <li>(1-10-48) CSL set shifts to forest bit</li> <li>(1-10-48) Chest bang sound from pit</li> <li>(1-12-61) The three enter and realize that there may be danger</li> </ul>	(2-1-1) Auxiliary stairs sI house to stage
(1-12-61) Scared without being scared. (1-12-32) Trio will join arms and walk the entire ds	LIGHTING
area on their way to the lions area (1-12-63) Trio in currently dsc (1-12-63) Scarecrow falls over in fear (2-1-1) Never stand in a straight line unless arms are joined	(1-10-48) Lx transition, no BO in
	Sound
Costumes	FLYS
(1-12-64) Circle under the lions eyes makeup (2-1-1) Emerald city wears green sunglasses	
SPECIAL EFFECTS	Props
	(1-10-48) Need spray bottle oil can (1-10-48) Dorothy needs a hankie in her basket (1-12-63) Tinman axe! (1-12-63) Real lion for character study (2-2-8) Bow for lions head (2-2-8) Tin man gauntlets

REHEARSAL DATE: MON/TUES JAN. 30-31

REHEARSAL TIME: 3:30 PM

ACTING	Scenery
(1-3-1) Gultch is elderly (1-3-1) Uncle Henry is laid back and chewing straw (1-4-18) Dorothy enters usr area (1-4-19) Dorothy will approach slowly after close to the fire (1-9-33) Crows enter from all directions behind the set piece (1-11-58) Witch enters usr with flash boom	
,	Lighting
	(1-3-1) Lx transition in, Bo? (1-4-18) Lights have tight focus on scene sl, Dorothy will cross from sr
	Sound
	(2-1-2) Broken bell sound
Costumes	FLYS
(*) Professor Marvel needs a Turban (1-4-19) Aunt Em dress is polkadoted	
SPECIAL EFFECTS	Props
(*) Monkey Entrance: JULIE IS SERIOUS JOHN! She wants monkeys to come from the ceiling. (1-11-58) Witch enters usr with flash boom (1-11-58) Fireballs to throw (1-11-58) Witch exits effect?	(1-4-20) Crystal ball must fit in Marvels pocket (1-9-33) Crow bandanas in pocket (2-1-2) Bell warning sign

REHEARSAL DATE: WED/THUR FEB. 1-2 REHEARSAL TIME: 3:30 PM

REHEARSAL DATE: WED/THUR FEB.	1-2 REHEARSAL TIME: 3:30 PIVI
ACTING	Scenery
<ul> <li>(1-6-33) "Glorify your name" all munchkins are on knees</li> <li>(1-6-33) Mayor, Barrister, Coroner remain on stage to protect Dorothy + Logan</li> <li>(2-5-24) Winkies enter SR</li> <li>(2-5-25) Nikko enters SL</li> <li>(2-7-33) Monkeys enter from crevices of the house</li> <li>(2-7-33) Four monkeys is good</li> </ul>	(1-6-33) Munchkin tape line for the yellow brick road
	LIGHTING
	Sound
Costumes	FLYS
(*) Logan Sowash is the general of the Winkies (*) Dallin Pesce is Nikko	(*) Act 1 Overture and Act 2 Entr'acte curtains?
SPECIAL EFFECTS	Props
	(*) Green Construction Cones (4 or 8) (*) Lion treats (Steaks?) (2-5-24) Poppy hats, need a giant one for the witches scene flower pulling (2-7-33) Extra pair of scarecrow pants to throw

REHEARSAL DATE: FEB. 13/15/16 REHEARSAL TIME: 3:30 PM

Rehearsal Date: FEB. 13/15/16	REHEARSAL TIME: 3:30 PM
ACTING	Scenery
Rehearsals this week are as follows:  MONDAY @ 5:30: Dance Ensemble/D/SC/TM/L/ Trees/Crows  TUESDAY @ 3:30: Act 1 Full Cast WEDNESDAY @ 3:30: Act 2 Full Cast THURSDAY @ 6:00: D/SC/TM/L/Guard/Glinda/ Trees/Crows are joined by Bill Stultz & Co.	
	Lighting
Kansas - Incubator is removed from the stage by Uncle Henry	Into the Lions Den is a slow Lx transition, no B/O
David Linder has dropped from the show.	Lighting cues should be developed and discussed with SM before Tech weekend - schedule time
A complete and up to date cast list is posted online at <a href="http://pangle.me/docs/Theatre/Wizard of Oz/Cast List.xls">http://pangle.me/docs/Theatre/Wizard of Oz/Cast List.xls</a>	
	Sound
	Sound cues and actor mic assignments should be developed and discussed with SM before Tech weekend - schedule time
Costumes	FLYS
Professor Marvel is plump; costume stuffed with a pillow; has a monocle  Actor dressing rooms/locations should be	Fly cues should be developed and discussed with SM before Tech weekend - schedule time
determined and discussed with SM before Tech weekend	
SPECIAL EFFECTS	Props
Special Effect cues should be developed and discussed with SM before Tech weekend - schedule time	Guard Key - Only need one key on loop. Kansas - Incubator is needed Marvel - Suitcases will be sat on Marvel - Hotdog (edible) and roasting stick

Tinman - Final Axe needed ASAP; will be used like

a guard rifle

REHEARSAL DATE: FEB. 20 thru 23

REHEARSAL TIME: 3:30 PM

#### ACTING

Rehearsals this week are as follows:

MONDAY @ 5:30: Kansas/Crows/Tree in Choir Room

TUESDAY @ 3:30: Act 1 Full Cast WEDNESDAY @ 3:30: Act 2 Full Cast

THURSDAY @ 3:30: Full Show in Costume, joined by Bill Stultz & Co. for Sound Check - All tech on deck

Leave your calendar free for this coming Sunday, possible Tech q-to-q

There will be essentially no space in the wings Actors MUST stay in their ensemble at all times, will be cued to stage by SM at the appropriate time, crew member should collect actors on their cue

A complete and up to date cast list is posted online at <a href="http://pangle.me/docs/Theatre/Wizard of Oz/Cast List.xls">http://pangle.me/docs/Theatre/Wizard of Oz/Cast List.xls</a>

#### SCENERY

Need SR wing stairs insert ASAP

#### LIGHTING (L-X)

L43 not a blackout, my mistake
Integrate 83 cues from Jitterbug
Cyclone number is currently up in the air, no
definite measure cuts

Projection cue set should be developed, prefix will be (P-x)

I have brought a laptop to run projections, has software from Rough Magic installed

#### SOUND (A-X)

Please prepare master Microphone list that outlines microphone ownership PER SCENE Greenroom/Studio Hallway Monitor Ensemble/Choir Monitor SL and SR Monitors Bill Stultz Monitor

#### Costumes

Availability of choir room for ensemble changing should be check for the Thursday performances. Ensemble should be okay as long as Bill Stultz is aware

Actor dressing rooms/locations should be determined and discussed with SM before Tech weekend

#### FLYS (F-X)

Fly cues should be developed and discussed with SM before Tech weekend - schedule time

#### SPECIAL EFFECTS (X-X)

Cues will be called

#### **PROPS**

Rope Leash for Toto

Aunt Em Picture must be of Aunt Em, B/W, Costm.

Wagon wheel, attachable!

EC Buffer Towels x3

EC Giant Nail Files x2

EC Giant Comb

EC Giant Safety Scissors (don't cut, but must pivot)

### INDEX OF CAST

### BY PART

MADDIE LEGO DOROTHY

ALEX **KIMBRELL** HUNK AND THE SCARECROW
KEVIN **RUDZINSKI** HICKORY AND THE TIN MAN

ROBERT BABCOCK ZEKE AND THE LION

LUCIE CYLIAX GULTCH AND THE WICKED WITCH

HAYDEN KLEINHENZ AUNT EM AND GLINDA

STEVEN GREATHOUSE UNCLE HENRY AND THE GUARD

Mac Goggin Professor Marvel and The Wizard

MARIEL PADILLA
SARAH TAM
ALEXANDRA YOUNG
AN APPLE TREE 1
AN APPLE TREE 1

CHRIS COX A CROW 1
ERIC PERRY A CROW 1
CONNOR SPURLING A CROW 1

A DANCE ENSEMBLE MEMBER KATY ARTHUR RACHEL DAVISON A Dance Ensemble Member A DANCE ENSEMBLE MEMBER CIERRA EDER A DANCE ENSEMBLE MEMBER SKYLAR FLEETWOOD A DANCE ENSEMBLE MEMBER ELLEN HACKER A DANCE ENSEMBLE MEMBER EMILY HAIGHT A DANCE ENSEMBLE MEMBER BAILEY JEWETT A DANCE ENSEMBLE MEMBER GABBY MCLEMORE PAYTON NOWLING A Dance Ensemble Member A Dance Ensemble Member EMMA TERRY A DANCE ENSEMBLE MEMBER JACQUELINE VANDERKOLK A DANCE ENSEMBLE MEMBER LAKE WHITEHEAD ALICIA WILLIAMS A Dance Ensemble Member SALEM WILLIAMS A DANCE ENSEMBLE MEMBER

CHANDLER ZELLER A DANCE ENSEMBLE MEMBER DALLIN PESCE A Monkey 2 MORGAN MURDOCK A Monkey 2 A Monkey 2 SAM RICHARDSON LOGAN SPICER A Monkey 2 A Monkey 2 RORY WILLATS KAYDEE AKINS A MUNCHKIN A MUNCHKIN MIRANDA BLEVINS EMILY CHODAN A MUNCHKIN

Rachel **Evener** A Munchkin

CLAIRE WILSON

A DANCE ENSEMBLE MEMBER

KATIE FISHER A MUNCHKIN DYLAN GREATHOUSE A MUNCHKIN LAUREN HEDRICK A MUNCHKIN SLOANE KIRSCH A MUNCHKIN AMANDA KNOX A MUNCHKIN LARISSA LUTHER A MUNCHKIN NEISHA LUTHER A MUNCHKIN HANNAH McCord A MUNCHKIN MICAELA MCDOWALL A MUNCHKIN ALAYNA **NELSON** A MUNCHKIN GABRIELA PETERS A MUNCHKIN AMANDA PITTMAN A MUNCHKIN KATIE RAWLINGS A MUNCHKIN ANDREA SOLIS A MUNCHKIN LILLIAN VEST A MUNCHKIN ADAM T. HOGAN A MUNCHKIN 1 3 **AUSTIN CROUCH** A MUNCHKIN 3 William David Linder IV A MUNCHKIN 3 UPASANA CHAKRABORTY AN EMERALD CITY CITIZEN KIM COOPER AN EMERALD CITY CITIZEN LAUREN ELDRIDGE AN EMERALD CITY CITIZEN TAYLOR GREENLEE AN EMERALD CITY CITIZEN DANIELLE HODNETT AN EMERALD CITY CITIZEN KIERSTEN KIRK AN EMERALD CITY CITIZEN CAITLYN PLETCHER AN EMERALD CITY CITIZEN AN EMERALD CITY CITIZEN LORI RAINS EMILY RESNIK AN EMERALD CITY CITIZEN ERIN RUFFIN AN EMERALD CITY CITIZEN AN EMERALD CITY CITIZEN TAYLER SEYMOUR TRICIA SOUZA AN EMERALD CITY CITIZEN KAITLYN TUCKETT AN EMERALD CITY CITIZEN CAITLIN WILSON AN EMERALD CITY CITIZEN HAYDEN MEAD AN EMERALD CITY CITIZEN 3 BEN MILLER AN EMERALD CITY CITIZEN 3 ETHAN MILLER AN EMERALD CITY CITIZEN 3 KIKI PHELPS AN EMERALD CITY CITIZEN 3 LOGAN SOWASH AN EMERALD CITY CITIZEN 3 ADRIENNE GUTANA DROPPED EMILY HATCH DROPPED CHLOE **HUNDLEY** DROPPED MEGAN **NOVAK** DROPPED

RAMYA VIJAYAGOPAL

DROPPED

### THE WIZARD OF OZ PR E-SHOW CHECK SHEET

DIRECT ALL ISSUES TO THE APPROPRIATE STAFF MEMBER LISTED NEXT TO EACH ITEM. ONLY STAFF MEMBERS WILL REPORT ISSUES TO THE STAGE MANAGER PATRICK ANGLE (SM). REFER TO THE ASSISTANT STAGE MANAGER SARAH VON HOENE (ASM) FOR ISSUES REGARDING THE SET (DAMAGE FROM PREVIOUS NIGHT, ETC.) AND FOR ISSUES REGARDING LOCKED DOORS. DO NOT UNLOCK DOORS BY YOURSELF! OFFICIAL TIME KEPT BY THE SM, ALL ADJUST ACCORDINGLY.

### T-2:00:00

SM CHOIR ROOM UNLOCKED

SM LG. ENSEMBLE ROOM UNLOCKED
SM SR STAGE DOOR UNLOCKED
SM SL STAGE DOOR UNLOCKED
SM GREENROOM UNLOCKED
SM STUDIO ROOM UNLOCKED

SM HOUSE LIGHTS ON

SM STAGE WORK LIGHTS ON

SM/STAFF CHECK HOUSE FOR TRASH AND SALVAGEABLE PROGRAMS

### T-1:30:00

SM ALL STAFF PRESENT

COSTUMES COSTUME RACKS IN DRESSING ROOMS

SM PROMPT BOOK READY

SM ORCHESTRA PIT CAMERA ON SOUND ORCHESTRA PIT MONITOR ON

SOUND SL MONITOR ON
SOUND SR MONITOR ON
SOUND SOUND BOARD ON
HEADSETS DISTRIBUTED

LIGHTS LIGHT BOARD ON

LIGHTS DIMMER CHECK COMPLETED
LIGHTS DIMMER CHECK ISSUES REVISED

SM ORCHESTRA PIT HALLWAY UNLOCKED
SM ORCHESTRA PIT HALLWAY LIGHT ON

ASM SET IN PLACE FOR SCENE I.1

T-1:00:00

SOUND SOUND CHECK COMPLETED FOR ALL WIRELESS MICROPHONES
SOUND CHECK COMPLETED FOR ALL WIRED MICROPHONES

SOUND SOUND CHECK COMPLETED FOR ALL MONITORS
LIGHTS LIGHT BOARD IN CONTROL OF HOUSE LIGHTS

LIGHTS LIGHT BOARD IN PRE-SHOW EFFECTS PROJECTION SYSTEM ON

EFFECTS PROJECTOR ON

EFFECTS PROJECTOR LENS COVER IN POSITION

FLYS LEGS 2, 3, 4 FLOWN IN

FLYS INTERMISSION CURTAIN FLOWN IN

FLYS MAIN CURTAIN FLOWN IN (AFTER MICROPHONE CHECK)
SM ORCHESTRA PIT TO LEVEL 5 (AFTER MICROPHONE CHECK)

SM WORK LIGHTS OFF PROPS PROPERTIES IN PLACE

T-0:30:00 - HOUSE OPENS

SM 30 MINUTE WARNING

BILL STULTZ ALL INSTRUMENTALISTS PRESENT AND WARMING UP

### T-0:10:00 - ACTORS REPORT FOR WARMUPS (LOCATION: TBD)

SM 10 MINUTE WARNING BILL STULTZ ORCHESTR A IN PIT

BILL STULTZ ORCHESTRA PIT HALLWAY LIGHT OFF

BILL STULTZ ORCHESTR A PIT DOOR CLOSED SM ORCHESTR A PIT TO LEVEL 4

### Re: Break a leg/Congrats on opening night from North Stage Manager

From Janelle Runge 03/11/12

Patrick, Thank you for your kind words. Like you we have been unable to see your show and hope you all had a great time and outstanding performances. Break a leg this afternoon - and if you would happen to get this before then, please tell everyone in and out of OZ to break a Leg and celebrate all the hard work that has been part of your lives to get the show ready. Like you, we are proud to have outstanding Performing Arts programs all over Columbus which has allowed your childhoods to be filled with awesome opportunities seldom enjoyed On behalf of the cast and crew of 25th Annual Putnam County SPelling Bee, Janelle Runge

>>> Patrick Angle <pangle@me.com> 3/10/2012 12:50 AM >>>

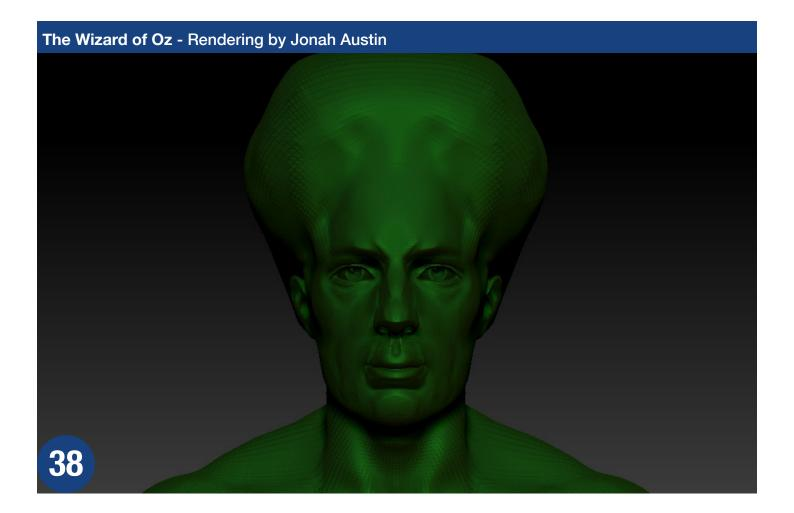
Dear cast and crew of the Columbus East production of Putnam County Spelling Bee,

From all of us from Columbus North, we would like to congratulate you on your opening performance of Putnam County Spelling Bee. Although none of us were able to see the production, we know that it must have been of the highest caliber. We support the arts in all of our schools, and are proud to live in a community in which we have not one, but two great theatre programs. We hope you 'break a leg' with you remaining performances, and continue to build upon the excellent performing arts programs in Columbus.

Columbus North High School Stage Manager Patrick Angle

...and...

The staff, cast, crew, and orchestra of the North Drama production of the Wizard of Oz












### WILLY WONKA JR SUMMER 2012 - SET DESIGN



Five golden tickets hung, each lit when found by a child.

### Wonka Vision, and little Mike Teevee too.



### **Outside the Bucket Shack**





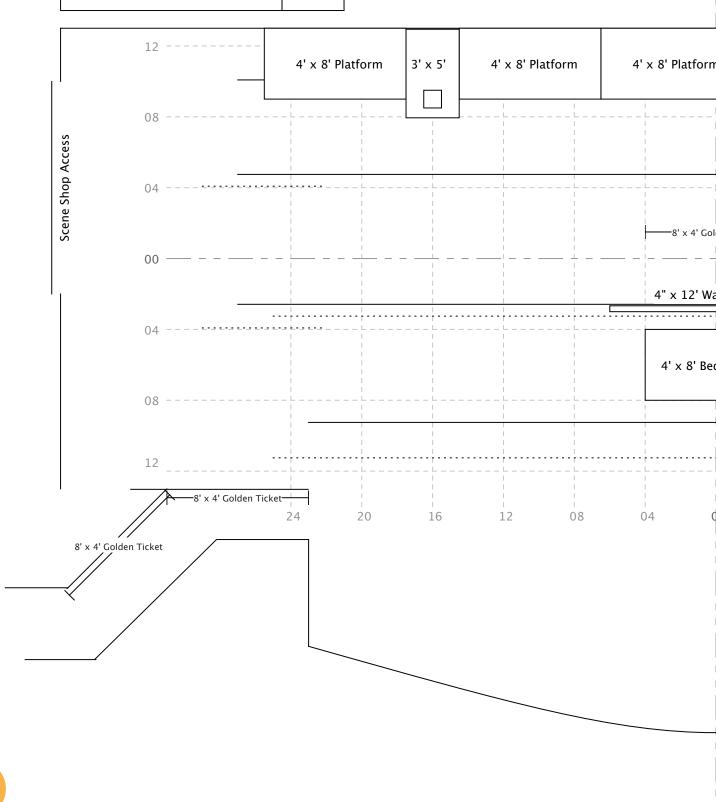
Pipes of chocolate of every color await the children inside the factory.

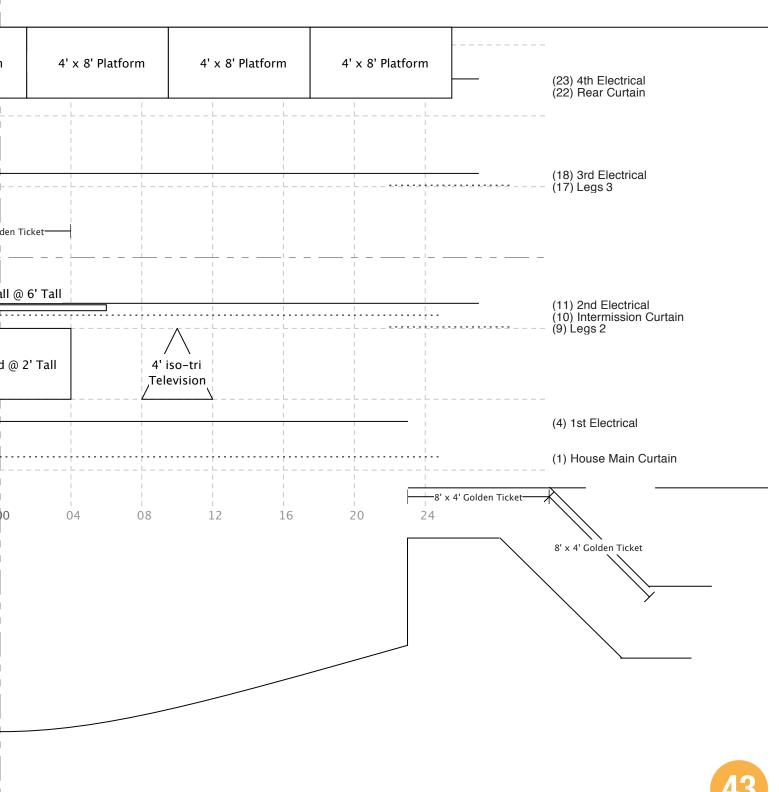
Inside the Bucket Shack we see a wall of candy wrappers, with matching bed.





Judson S. Erne Auditorium Set Designer Patrick Angle DRAFT 6/17/12





# SUMMER 2012 - LIGHTING DESIGN



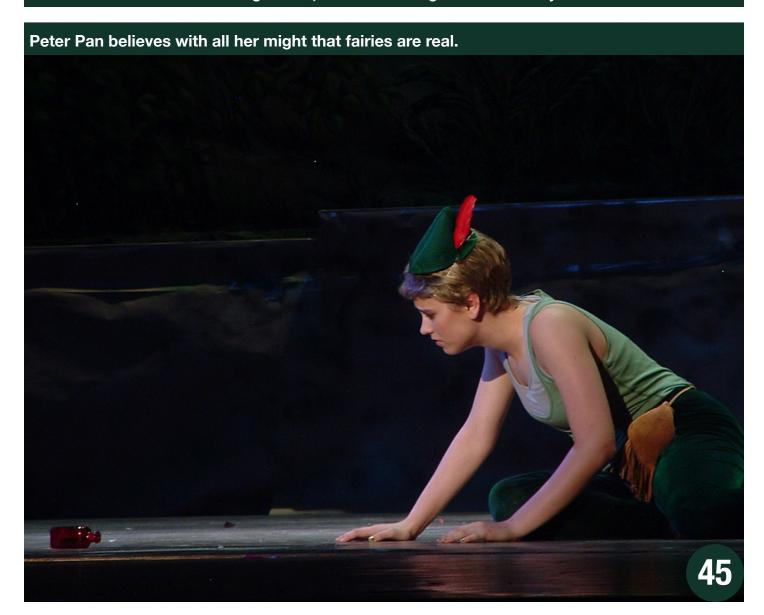
Captain Hook bids farewell to Peter Pan.

The lost boys and the pirates battle on the deck of the ship.

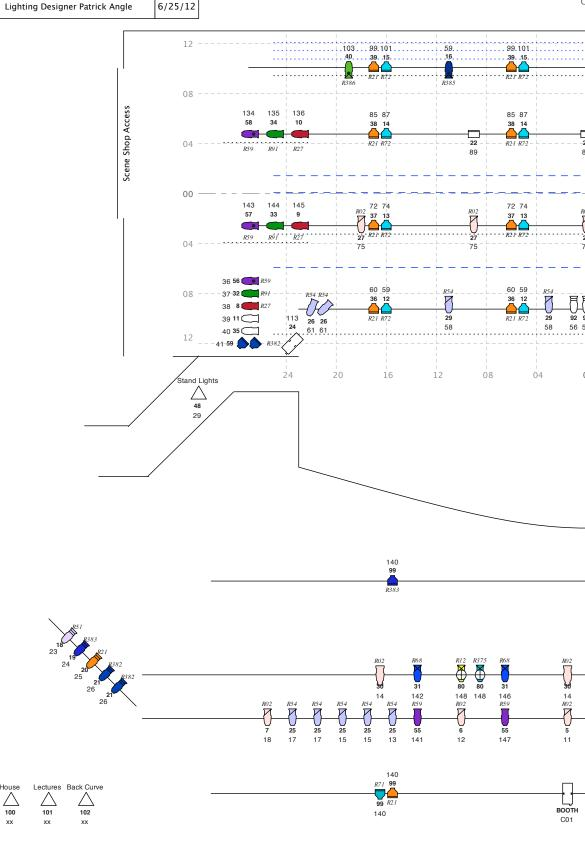


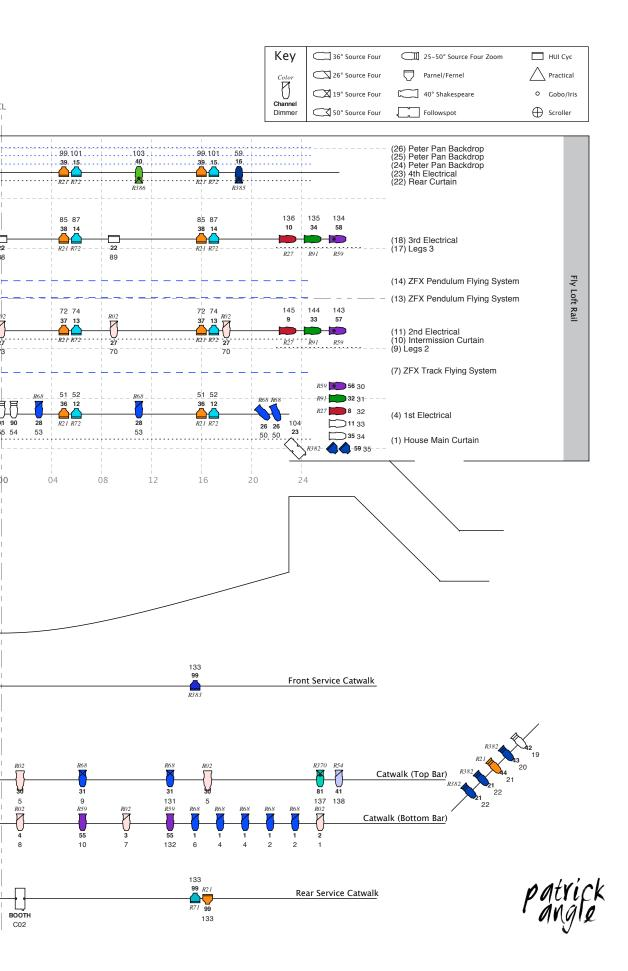


Peter Pan flies into the Darling house, and the Darling children soon join him.











## METROSCAPES FALL 2012 - LEAD SOUND ENGINEER




Digital Audio Mixer





A solo is performed live on the field, and picked up by an SM-81 microphone.



# FALL 2012 - LIGHTING DESIGN





The witches bring news of Macbeth's fortune.

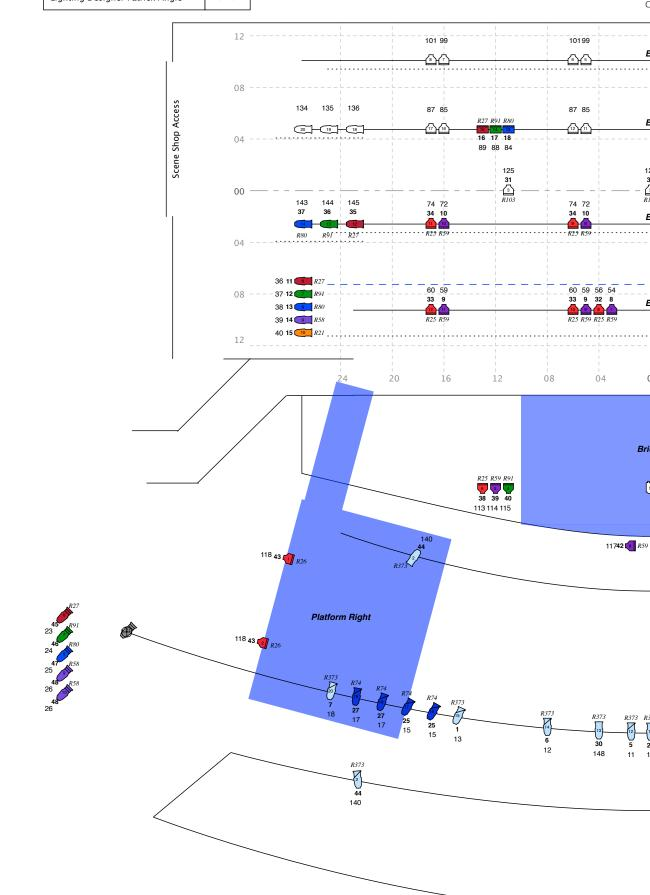




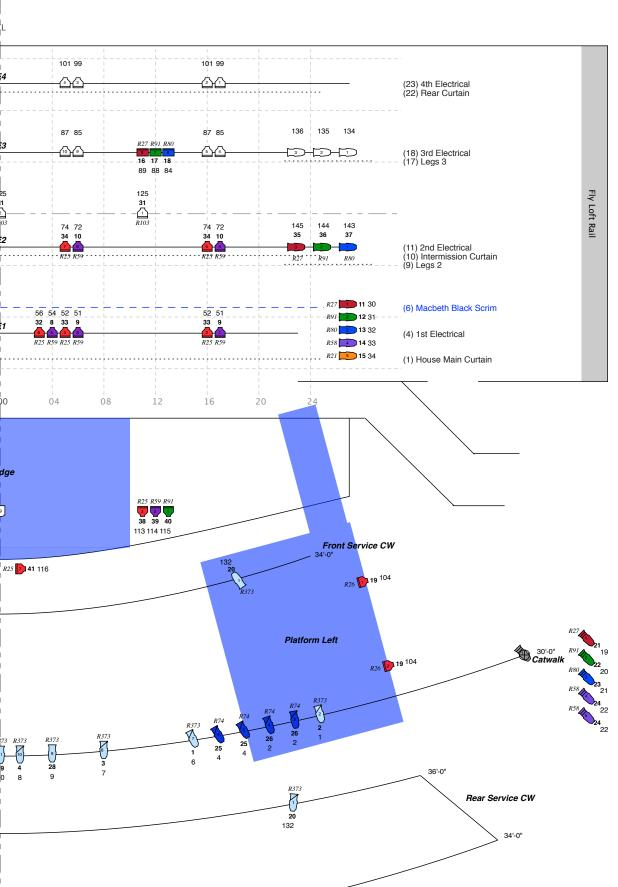


### Macbeth

Judson S. Erne Auditorium Lighting Designer Patrick Angle Final 11/25/12







## CNHSMEDIA COM 2010 TO 2013 - WEBMASTER



Formal tickets will be going on sale this week...



### Favorite holiday movies Find out more about what movies students watch

during the holidays... Lights, No Camera, Action!



### lives her life in the spotlight.... Come out and support the Bull Dogs!

Student assembly has been busy collecting and sorting

Can drive coming to a

close

Come support Hannah Ballard's Coaches vs Cancer senior project tonight at 6...



@cnhsmediasports: Tonight is the North vs East gymnastics meet beginning at Sophomore Tayler Seymour 7:00 p.m. The competition will be at home.



### Wrestling the rival

The wrestling team will go against Columbus East tonight at 7 p.m...

Check out this interactive hype presentation on why we celebrate different holidays...



### The Eight Days of Hanukkah

Jews everywhere have begun their holiday celebrations...



### War on weed

Marijuana has been legalized in Colorado and Washington...



### Black Friday Record

Check out how much money 18 candles

Senior Logan Sowash compiled his top 10 movies of 2012...

gcnhsmedia: RT @sydnickFOSHO: Everyone come to #NotonOurlce tonight at nine at the ice rink!

@cnhsmedia: Back to school tomorrow Bull Dogs, be sure to go to your Bull Dog Time classes first to get new schedules and other updates.



### Make the change

Why "new year, new me" is an invalid statement...







### Top 10 best films of 2012



This is by far one of the hardest things to do as a movie lover. Before I get into the list, I would like to apologize for taking so long. I had to watch a few movies before I could start the list and even after watching those movies at the last minute, it was very difficult putting the list together. There were so many great films that came out this year and it sucked that I couldn't put other favorites of mine on this list. With that being said, I would like to present you my picks for the Top 10 Best Films of the year 2012. Before the list, I have a disclaimer:

DISCLAIMER: This is my PERSONAL Top 10 list. My list does not reflect the feelings of the others on web staff and to add to that, you might not like this list. This list is my personal opinion of these 10 films and if you disagree with any of my picks, I will understand. Everyone has their own opinions and their own choices for this list and I do respect that, but know that just because my opinion is different than yours doesn't mean it is wrong or vice versa. I would prefer that if you disagree with my list, you make your own Top 10 or just come to me with your problem. I'm all for having intellectual discussions and arguments about films. With the being said, lets get on with #10!

#10: THE DARK KNIGHT RISES- Now I can already see people surprised by this choice and saying something along the lines as: "Whoa whoa WHOA! The 'Dark Knight Rises' deserves a WAY higher rank than #10. It was better than 'The Avengers' and no doubt deserves the #1 spot!" If your reaction is along that line, I would say that I disagree with that claim. "The Dark Knight Rises" was a really good film but it doesn't even come close to its predecessor, "The Dark Knight." This film has tons of flaws and story-wise it wasn't as good as its predecessor.

### STAGEHAND GELSWATCHBOOK FOR 10S



Settings Stagehand

Color values shown as RGB >

Transparent gels OFF

504 units sold as of July 20, 2012

### Category:

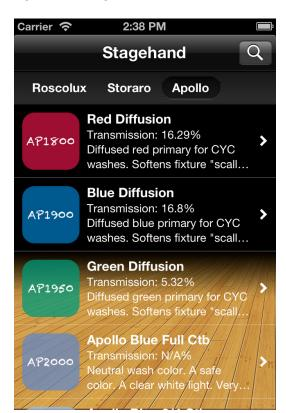
Reference, Entertainment

### Copyright:

2012 Patrick Angle, 2012 Rosco Laboratories Inc., 2012 Apollo Design Technology

### **Description:**

Stagehand for iPhone brings the Roscolux and Apollo gel swatchbook to your iPhone and iPod touch! Gels are sorted into swatch book order and can be searched to find the perfect color. Each gel is complete with its name, description, transmission, and also includes its RGB and HSB values for use with non-conventional lights and for mixing primary colors on cycloramas. Also included is a light mode where gel colors can be previewed by turning your device into a light fixture gelled with the selected color.









# ONSTAGE THEATRICAL SFX PLAYBACK FOR IOS

